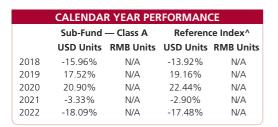
Important Notes:

- Investment involves risks and BOCHK Asia Pacific Equity Fund (the "Sub-Fund") may not be suitable for everyone. Past performance is not indicative of future performance. The Sub-Fund is subject to market and exchange rate fluctuations and to the risks inherent in all investments. Price of Units and the income (if any) generated from the Sub-Fund may go down as well as up. Investors could face no returns and/or suffer significant loss related to the investments. There is no guarantee in respect of repayment of principal.
- The key risks to which the Sub-Fund is subject to include: general investment risk, currency risk, equity market risk, emerging markets risk, concentration risk, derivative instruments risk, tax risk, RMB currency and conversion risks, risk relating to those class(es) of units denominated in a currency other than the base currency and cross-class liability risk.
- The Sub-Fund invests in Asia Pacific region which may be considered as emerging markets countries. This may involve . increased risks and special considerations not typically associated with investment in more developed markets.
- Please refer to the offering document of the Sub-Fund for further details including investment objectives and policies, charges and expenses, and risk factors, before making any investment decision.

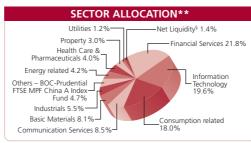
CUMULATIVE PERFORMANCE [Gross Distribution Reinvested]									
		3 Months [#]	Year to date [#]	1 Year [#]	3 Years	5 Years	Since Inception [#]		
Sub-Fund — Class A	USD Units	-3.96%	-1.76%	9.60%	-7.64%	0.29%	225.27%		
	RMB Units	-	-	-	-	-	-		
Reference Index^	USD Units	-3.37%	-0.45%	11.60%	-4.95%	6.06%	477.98%		
	RMR Units	_	_	_	_	_	_		

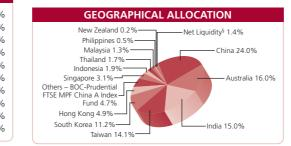
FUND DATA (Class A)

BOCI-Prudential Asset Management Limited



	TOP 10 HOLDINGS	
1	TAIWAN SEMICONDUCTOR MANUFACTURING	6.1%
2	BOC-PRUDENTIAL FTSE MPF CHINA A INDEX	4.7%
3	TENCENT HOLDINGS LTD	4.0%
4	SAMSUNG ELECTRONICS CO LTD	3.7%
5	ALIBABA GROUP HOLDING LTD	2.8%
6	BHP GROUP LTD	2.2%
7	COMMONWEALTH BANK OF AUSTRALIA	1.6%
8	AIA GROUP LTD	1.5%
9	RELIANCE INDUSTRIES LTD	1.4%
10	CSL LTD	1.3%
\square		





Investment Manager Fund Size (Million) Inception Date

Base Currency Currency Class Management Fee (p.a.) Initial Charge Switching Fee

NAV per unit 12 Months NAV⁺⁺

Morningstar Overall Rating^{™†} Risk Level⁴ Standard Deviation Beta Bloomberg Ticker ISIN Code

25 October 2002
USD
USD/RMB
1.5%
5%
1%≜ or Nil≜≜
Class A – USD Units
USD 32.5273
Highest: USD 35.9272
Lowest: USD 28.4559
**
High
18.34%
0.98
BOCAPEC HK EQUITY
HK0000039674

USD 121.65

Class A – USD Units

Class A – RMB Units 3 July 2023

Class A – RMB Units RMB 236.9860

BOCAPEA HK FOUITY HK0000938362

INVESTMENT OBJECTIVES AND POLICIES

The BOCHK Asia Pacific Equity Fund seeks to achieve long-term capital growth by investing at least 70% of its non-cash assets in equities on the various stock markets in Asia Pacific. It is intended that the Sub-Fund will not invest in equities in Japan. The Sub-Fund may invest (a) up to 10% of its Net Asset Value in A shares ((i) directly through the Shanghai-Hong Kong Stock Connect and/or Shenzhen-Hong Kong Stock Connect; and/or (ii) indirectly through investment in exchange traded funds ("ETFs") listed on the Stock Exchange of Hong Kong Limited (including ETFs managed by the Manager) and/or SFC authorised collective investment schemes ("CISs") (including CISs managed by the Manager)); and/ or (b) up to 5% of its Net Asset Value in B shares listed on the stock exchanges in Mainland China. The Sub-Fund's aggregate exposure to A shares and B shares will not exceed 10% of its Net Asset Value. The Sub-Fund may also invest in other equity related securities such as ADRs (American depository receipts) and GDRs (global depository receipts) which may be listed on various stock exchanges.

MANAGER'S COMMENT##

- Asia equities retreated further in September to re-test its year-to-date trough.
- Market started on a positive note as risk appetite to China equities improved sharply on modest improvement of economic momentum and broadening policy easing across sectors with a focus on property sector.
- The gains were wiped out guickly as the prospect of rates staying higher for longer as indicated by Fed's hawkish guidance dampened sentiment and weighed particularly on growth stocks
- Equities rebounded into the month-end on more signs of stabilization in China macro data and positive read-through on the US and China geopolitics.
- Successful stock selection in Industrials sector added value to fund performance. The Sub-Fund would concentrate on both market and sector neutral strategy in order to achieve a more stable performance.

BOCHK INVESTMENT FUNDS BOCHK ASIA PACIFIC EQUITY FUND

The value of the investment products managed by BOCI-Prudential Asset Management Limited represents 4.7% of the Sub-Fund's fund size.

- ⁺ Data Source © 2023 Morningstar, Inc. All Rights Reserved.
- # 3-Months, Year-to-Date and Since-Inception performance of the Sub-Fund's Class A RMB Units will be shown starting from February 2024 Issue, while 1-Year performance will be shown starting from August 2024 Issue.
- ^ Prior to 1 January 2007, "MSCI AC Asia Pacific Free ex Japan" was used as the Sub-Fund's reference index. Started from 1 January 2007, the Sub-Fund's reference index was changed to "MSCI Daily TR Net AC Asia Pacific ex Japan USD".
- ** With effect from 17 December 2018, sector classification methodology for the Sub-Fund has been updated slightly. Accordingly, the sector allocation has been restructured and the sector named "Telecom" has been replaced by "Communication Services".
- [§] "Net Liquidity" was formerly named as "Cash & Deposit".
- ^{##} The manager's comment above solely reflects the opinion, view and interpretation of the fund managers as of the date of issuance of this document. Investors should not solely rely on such information to make any investment decision.
- Risk levels are categorized into low, low to medium, medium, medium to high and high. The risk levels are determined by BOCI-Prudential Asset Management Limited based on the investment mix of each Sub-Fund and/or its underlying investments, and represent only the views of BOCI-Prudential Asset Management Limited in respect of the relevant Sub-Fund. Such risk levels are for reference only and should not be regarded as investment advice. You should not rely on the risk levels only when making any investment decision. The risk level is determined based on data as at 30 December 2022 and will be reviewed and (if appropriate) updated at least annually without prior notice, taking into account the prevailing market circumstances. If you are in doubt about the information of risk level, you should seek independent financial and professional advice.
- ⁺⁺ 12 Months Highest / Lowest NAV per Unit was calculated by reference to the NAV per Unit on each month's last dealing day.
- For switching into a different class (denominated in a different currency) of Class A Units relating to the same Sub-Fund or switching into Class A Units of another Sub-Fund which is not a Money Market Sub-Fund (as defined in the Explanatory Memorandum).
- ▲▲ For switching into Units of a Money Market Sub-Fund.

Investors should note that Bank of China (Hong Kong) Limited is not the Manager of the Sub-Fund and will only act as the Sponsor and Distributor whilst BOCI-Prudential Asset Management Limited is the Manager. Fund performance is calculated in the base currency of the Sub-Fund or the denominated currency of the relevant class of Units of the Sub-Fund on NAV-to-NAV basis with gross distribution reinvested. The data for "Standard Deviation", "Beta" and "Morningstar Overall RatingTM" will not be shown for the Sub-Fund or the relevant class of the Units of the Sub-Fund with less than 3-year history. "Standard Deviation", a risk measurement, is based on the monthly return of the Sub-Fund or the relevant class of Units of the Sub-Fund over the past 3 years in the base currency of the Sub-Fund or the denominated currency of the relevant class of Units of the Sub-Fund. "Beta" measures the sensitivity of the return of the Sub-Fund or the relevant class of Units of the Sub-Fund to the changes in its reference index. This document is issued by BOCI-Prudential Asset Management Limited and has not been reviewed by the SFC.